Welcome Home to the:

BARNES NOTES AND NEWS

Volume 3, Issue 2

ONLINE ONLY

AUGUST 2022

The BARNES NOTES & NEWS is your source of our area's community events and happenings, obituaries and other items of interest. We continue to welcome you to place your ads, submit events, articles, and stories. Please contact the owner/editor: Julie (Friermood) Sarkauskas at <u>barnesnotesandnews@gmail.com</u> or call 715-795-2775.

Find our link on the NEW Town of Barnes Website : TownOfBarnesWI.gov / Community / Barnes Notes and News / 2022



IT'S BACK TO SCHOOL TIME - How does the time go so fast ?! ?

I remember when summer was three months long and Christmas took years to come around again. Getting ready for school was an adventure...you got 2 new outfits, 1 pair of new shoes, notebook paper, pencils and crayons (if you were really lucky, you got the Crayola 64 box). Now you need calculators,

special three ring binders, new laptops, seems everything needs to match, and I can only guess at the rest. "Our" simpler times were very different from today's demands for speed of knowledge off the internet vs just sitting in the library or sitting around telling stories of the past. For us, it seems out of control, but for those just coming into school and those going back to school, it's the "norm". How times have changed from the School Days writings presented in the Reminiscing section of June/July issue.

August Reminiscing - Thought we would do some special feature stories including one of our town greats -

Captain Berkeley Wells Hall who we all knew and loved as "Budge" (budgeee). I had a chance to chat with Susan to help tell our story which will be updated soon. Glenn and Susan were classmates and friends growing up here in Barnes and I'm glad to say still keep in touch. I remember Budge taking me up in his airplane from the Barnes Airport that was and is still next to the station / Arctic Cat Dealership now Flying Goose Surveying. He said he would do some barrel rolls for me and I said no thank you. Well, to my surprise, here came a barrel roll—OH MY LORD! I never went up again, but I do have to say—it was quite exciting. The other is our beloved Sarah Frint who has worked extremely hard to receive a very special band honor.





BARNES AREA CALENDAR OF EVENTS: AUGUST 2022

Mon-Fri: Aug 1-5	VACATION BIBLE SCHOOL 9am at Barnes Community Church, call 715-795-2195 or check church website for details.
Tues. Aug 9	PARTISAN PRIMARY ELECTION: Polls open 7am-8pm Barnes Town Hall
Tues. Aug 9	BARNESTORMERS SNOWMOBILE CLUB regular meeting 6:00 pm Location TBD
Fri. Aug 12	FRIENDS OF EAU CLAIRE LAKES AREA Board Meeting 1:30-4pm. Location: Barnes Town Hall
Mon. Aug 15	EAU CLAIRE LAKES CONSERVATION CLUB (ECLCC) Meeting 7pm at VFW Post. ECLCC: 715-379-1553
Tues. Aug 16	REGULAR TOWN BOARD MEETING 6:30pm at Barnes Town Hall: 715-795-2782
Tues. Aug 16	GORDON BARNES GARDEN CLUB Meeting 1:30pm at Barnes Town Hall. Call 715-795-3245
Thur. Aug 18	BARNES AREA HISTORICAL ASSOCIATION,INC (BAHA) Meeting 6pm at the Town Hall:715-795-3065 (Meeting may be by Zoom -TBD)
Sat. Aug 20	RUCKUS IN THE WOODS MUSIC FESTIVAL. 2pm-11pm- Barnes Town Park. Gates open at 2pm. See Ruckus in the Woods Facebook Page for details.
Sat. Aug 20	VFW POST 8329 Second Annual Car Show, Chicken BBQ and Corn on the Cob at 12 noon at VFW Hall. Smoking Pavilion. VFW AUXILIARY MEAT RAFFLE - VFW & Auxiliary 715-795-2542 or 715-795-2402
Tues. Aug 23	VFW POST 8329 Meeting 6pm at VFW Hall. VFW 715-795-2542
Tues. Aug 23	VFW POST 8329 AUXILIARY Meeting 6pm at VFW Hall. Auxiliary 715-795-2402
Fri/Sat/Sun Aug 26-28	ANNUAL GORDON MACQUARRIE PILGRIMAGE, lakes, roads, and canoe tour. Sponsored by Barnes Area Historical Association, INC. (BAHA). Times and features for events to be announced. 715-795-2442

Judy Bourassa, Town Clerk / Treasurer <u>clerk@barnes-wi.com</u>

Phone: 715-795-2782 Fax: 715-795-2784 3360 County Hwy N – Barnes, WI 54873

Visit: <u>TownOfBarnesWl.gov</u> for town minutes

PLEASE ABIDE BY THE TOWN RULES & REGULATIONS.

Fireworks permits are available at the clerks office at a cost of \$5 per day with proof of liability insurance required. By town ordinance, fireworks are only permitted one week before and one week after the Fourth of July

DID YOU KNOW

2	4

WE ARE IN SAND COUNTRY HERE AND THE WATER DRIES UP QUICKLY - PLEASE BE AWARE OF YOUR SURROUNDINGS

Anyone born on or after January 1, 1989 is required to complete a boating safety course to legally operate a motorized boat or personal watercraft on Wisconsin waters AND Paddle Boarders must have a life jacket on the board (preferably being worn).

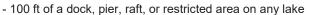
CHECK WITH THE DNR OR TOWN OFFICE FOR FIRE DANGER STATUS BEFORE BURNING



SAFETY REMINDER: A PWC (Personal Watercraft) may not be operated at faster than "slow, no wake speed" within:

- 100 ft of any other vessel on any waterbody

- 200 ft of shore on any lake





Let's be safe out there!

Source: WI Boating Laws and Responsibilities handbook. Questions? Call 1-888-936-7463 or visit <u>dnr.wi.gov</u>.

TOWN OF BARNES BOARD MEMBERS

Chairman: Tom Renz - email: tRenz@TownOfBarnesWI.gov Supervisor: Dave Scully - dScully@TownOfBarnesWI.gov Supervisor: Jim Frint - jFrint@TownOfBarnesWI.gov Supervisor: Seana Frint - sFrint@TownOfBarnesWI.gov Supervisor: Eric Neff - eNeff@TownOfBarnesWI.gov

Barnes Town Road Updates



THANK YOU FOR THE VERY FINE JOB DONE ON THE MULLIGAN CREEK ROAD 8.2.22



BARNES SENIOR MEALS - JUNE 2022 MENU

Meals are served at the Barnes Town Hall Monday - Thursday at 11 3360 County Hwy N., Barnes, WI 54873



To reserve your meal please call 715-373-3396. Be sure to include your name, phone number, meal site location & date you are making the reservation for, and how many people it's for.

Meals are at the Barnes Town Hall 12:00 Noon Monday—Thursday You can visit the Town of Barnes website to obtain the menu and additional details

Week 1: Aug 1-4 Week 2: Aug 8-11 Week 3: Aug 15-18 Week 4: Aug 22-25 Week 5: Aug 29-31

•	•	•	•		
Monday	Monday Tuesday		Thursday		
Italian Meatballs	Salisbury Steak	Tuna Noodle Casserole	Rotisserie Chicken w/gravy		
Marinara Sauce with penne pasta	Mashed Potatoes w/Gravy	Steamed Carrots	Roasted Herb Potatoes		
Italian Blend Veggies	Green Beans	Three Bean Salad	Broccoli, Banana		
Seasonal Fruit	Cantaloupe	Granny Smith Apple	WW dinner roll w/butter		
	WW dinner roll w/butter				
Tater Tot Hot Dish	Chef Salad w/ham	Maple Glazed Pork	BBQ Chicken		
California Blend Veggies	Peaches	Tomato and Cucumber Salad	Peas & Carrots		
Beets	WW dinner roll w/butter	Baked Beans	Coleslaw		
WW bread w/butter		Peach Pineapple Jello	Potato Salad		
		WW bread w/butter	WW dinner roll w/butter		
Chicken Chop Suey	Crispy Breaded Fish Sandwich	Garlic Herb Pork Loin	Lemon Baked Chicken		
Brown Rice	Mixed Veggies	Baked Potatoes	Baked Beans		
Asian Blend Veggies	Pears	Broccoli, Applesauce	Chicken Gravy		
Mandarin Orange		WW roll w/butter	Steamed Carrots, Peaches		
			WW dinner roll w/butter		
Chili Bean Soup	Baked Chicken w/	Beef Macaroni	Pork Roast w/gravy		
Green Beans	Thyme Sauce	Tomato Casserole	Garlic Roasted Potatoes		
Cornbread	Mashed Potatoes w/gravy	Lettuce Salad	Glazed Carrots		
Mandarin Orange	Broccoli, Orange		Applesauce		
	WW dinner roll w/butter		Chocolate Cake		
Beef Stroganoff	Turkey Meatloaf	Beef Taco Meat			
Mixed Veggies	Mashed Potatoes w/gravy	Mild Picante Salsa			
Buttered Egg Noodles	Beets	Fruit			
Apricots	Broccoli Salad w/Bacon				
Apricots	Direction canad in Datoon				

PLEASE WALK AGAINST the TRAFFIC!!!! THIS IS FOR YOUR SAFETY. I do understand in the city you have sidewalks and it doesn't really matter, but in the country we **must ask** that you abide by the "rules of the road". Bike WITH traffic (ditch to your right). MAKE SURE your dog is always on the "ditch" side of you and <u>NOT</u> on the road side. I'd like to thank those of you who are walking with your pets away from the road. For those of you I've seen with your pet on the car side of the road, <u>MAKE THE SWITCH.</u> If your dog darts toward traffic, you're not in the way to intervene. The outcome of that is obvious. Love your pets enough to keep them safe. NOTE: PLEASE REMEMBER THE STATE, COUNTY AND TOWN LEASH LAWS - YOUR DOG MUST BE ON A LEASH FOR THEIR SAFETY & THE SAFETY OF OTHERS.

QUESTIONS, COMMENTS or CONCERNS

If you have any questions or comments on what you see here, we would like to hear from you. If you have an item that you would like to see in the Barnes Notes and News, please contact Julie (Friermood) Sarkauskas at <u>barnesnotesandnews@gmail.com</u>

THANKS TO YOU ALL FOR YOUR SUPPORT. GOD BLESS

LIKE US ON FACEBOOK



UPCOMING EVENTS



UPCOMING EVENTS

BARNES VFW

CAR SHOW

Registration 10am Show 12pm-3pm Awards 3:30pm-4pm Bar Opens 11am Chicken BBQ 12pm

Car Entry \$10.00 1st & 2nd Place Trophy's 10 Categories Including: Pick Up Any Year Muscle Car Best Of Show-1 Trophy

Free To Spectators Food, Beer, Raffle, Music

Barnes, Wi. 52325 Lake Rd. For Info. Call Steve 715-292-2922

BAHA RAFFLE WINNERS - FROM 7/31/22 EVENT

BARNES AREA HISTORICAL ASSOCIATION, INC. RAFFLE WINNERS 2022

\$2,000.00-Gavin Bergman- #053 \$1,000.00-Jim Lutiger- #263

15 @ \$100.00

Kathy Conner - #338 Tim Behling- #137 Carl Klein- #262 Kathy Kuhlman- #462 Mike Henry- #222 Ted Zess- #350 Doug Stearly- #220 Sally Pease- #092 Steve Lynch- #187 Donald Shriver- #286 Joan Sutliff- #447 Robert Wnuk- #277 Kristine Farnsworth- #331 Wyatt Bergman- #036 Neil Binkley- #121

10 @ \$50.00

Theresa Hudson- #259 Janice Britten- #204 Carol LeBreck- #244 David Harvey- #273 Carolyn Richardson-#322 Bill Valentine- #190 Linda Fink- #476 Brian Hunter- #436 Mary Jane Sedin- #082 Griffin Bergman- #059

The Barnes Area Historical Association, Inc. (BAHA) wants to thank everyone who supported our raffle this year. A special thank you to the following people and businesses who sold tickets on our behalf and/or donated prizes for the silent auction:

PJ's Cabin Store; Barnes Trading Post; RC's Decoy Inn; Forest Point Resort; Jim's Bait; The Windsor's; Tiffany's Beauty Salon; Georgia's Bar; Tracks; Cedar Lodge & Steakhouse; Lori's Hallmark Card and Gift; Hi Ho Silver; the Boleman's; Lyndale Bay; Namekgon Mnfg. Inc. Namekagon General Store: American Birkebeiner Ski Foundation; Ted and Carol Eastlund; Doug and Carol Westerberg; Steve and Catherine Lynch; Theresa and Anastasia Hudson; Larry Bergman; Lu Peet; Donna Porter; Carol LeBreck; Karen Sandmon; Debra Soar; Sally Pease; Barnes VFW-Mike and Sam Frelichowski; Kurt and Kathy Kuhlman; Tim Behling; The Wine Cave; The Old Bunkhouse; Ronning's; D C's Jewelry; Sarah Frint; the Clement's; Tremblay's Candies; Hayward Shirt Factory; Lynne Marie's Candies; Nordic Northwoods; Lures of the North; and all our valued BAHA and ODHA Tier members and many, many more people and area businesses.
We appreciated everyone's donation. Please support these businesses that assisted our organization and Museum throughout the past years.

Thank You All from the Members of the Barnes Area Historical Association, Inc.



ARE YOU READY FOR SOME FOOTBALL

			14000	C	シ	
R	ESEASON		SPPONENT	READER (ET)	TV	
1	Friday, August 12		at San Francisco 49ers	7:30 p.m.		
2	Friday, August 19	de la	NEW ORLEANS SAINTS	7 p.m.	•	_
3	Thursday, August 25		at Kansas City Chiefs	7 p.m.	•	_
RE	GULAR SEASON		MBN.	rt fime and brandca Alckart (ct)	st are subject	to cho
1	Sunday, September 11	*	at Minnesota Vikings	3:25 p.m.	FOX	
2	Sunday, September 18	C	CHICAGO BEARS	7:20 p.m.	STE.	
з	Sunday, September 25	1	at Tampa Bay Buccaneers	3:25 p.m.	FOX	
4	Sunday, October 2	-		3:25 p.m.	CBS	
5	Sunday, October 9	ny	vs New York Giants (London)	8:30 a.m.	Barroom	_
6	Sunday, October 16	0	NEW YORK JETS	*12 p.m.	FOX	
7	Sunday, October 23	W	at Washington Commanders	*12 p.m.	FOX	_
8	Sunday, October 30	-	at Buffalo Bills	*7:20 p.m.	NBC	
9	Sunday, November 6	*	at Detroit Lions	*12 p.m.	FOX	_
10	Sunday, November 13	*	DALLAS COWBOYS	*3:25 p.m.	FOX	
11	Thursday, November 17	W)	TENNESSEE TITANS	7:15 p.m.	prime video	
12	Sunday, November 27	63	at Philadelphia Eagles	*7:20 p.m.	NBC	
13	Sunday, December 4	C	at Chicago Bears	*12 p.m.	FOX	
14			BYEWEEK			
15	Monday, December 19	A	LOS ANGELES RAMS	7:15 p.m.		_
16	Sunday, December 25	Ø	at Miami Dolphins	12 p.m.	FOX	
17	Sunday, January 1	×	MINNESOTA VIKINGS	*3:25 p.m.	©CBS	
18	January 7 or 8	A	DETROIT LIONS	тво	TBD	





Bible Studies

Every Tuesday at 10:00 a.m.

Everyone Welcome

BARNES COMMUNITY CHURCH

Pastor Jon Hartman

SUMMER WORSHIP HOURS 10:00 a.m. Sunday

3200 County Hwy N., Barnes, WI Phone: 715-795-2195



VACATION BIBLE SCHOOL August 1st - 5th Call 715-795-2195 or contact the church website

BARNES COMMUNITY CHURCH FOOD PANTRY

The Barnes Food Pantry is open the 2nd Wednesday of each month from 9:00 to 11:00 a.m. for persons living within 15 miles of the church or those living in Barnes, Drummond or Highland.

Please bring identification.

We are located at 3200 County Highway "N", Barnes, WI at the Barnes Community Church.

For further information call: Dianne Hess at 715-795-2728

(For a map to the food shelf visit: www.barneswi.com)



Please consider making a donation to The Barnes Food Shelf. It is greatly appreciated.

GORDON BARNES



In July the garden club toured the Bean Timmerman home and Sara Curtis home in Hayward. Both places exhibited years of tender care and growth. Each place displayed a rich and hardy variety of flowers, plants, trees and bushes. Members gained many new ideas for their own yards.

The next meeting is set for the 3rd Tuesday of the month at the Barnes Town Hall at 1:30 p.m. A garden tour on East Short Ed is currently in plan. Check the following Facebook address for more information: <u>gordonbarnesgardenclub@facebook.com</u>

We welcome anyone that would love to join or just sit in and what the fun.

For more information or questions, please contact:



Online Pricing: (Subject to Change)

1/4 page size: \$ 20 month or \$ 50.00 for 3 months 1/2 Page: \$ 50 month or \$ 120 for 3 months Full Page: \$ 100 month or \$ 225 for 3 months Garage Sales: \$ 5 to \$ 15 depending on content

TAI CHI



Tai Chi is done in Barnes for now. Classes will begin in Drummond at 10:30 on Wednesdays and Fridays starting September 7th and running through Thanksgiving week at the Community Center. Suzanne Rooney will offer the beginning class and also add some variety.

Mia Mueller Alston is planning classes in Barnes sometime in September to be held at the Town Hall. Dates and times to be determined. All are welcome to these fun and relaxing classes.

LOOK FORWARD TO SEEING YOU !!

PLEASE GIVE TO YOUR LOCAL



HUMANE SOCIETY



EAU CLAIRE LAKES WEED HARVESTING

For more information please contact Julia Lyons at: julia.vanloo@gmail.com





BARNES RED HAT

The Barnes Red Hat Ladies August meeting is to be announced

Anyone wishing to carpool, please meet at the Town Hall about 11:10



BARNES AREA HISTORICAL ASSOCIATION (BAHA)

THE BARNES MUSEUM IS NOW OPEN

Our hours are Friday and Saturday 10:00 a.m. to 3:00 p.m.

WE ARE STILL LOOKING FOR VOUNTEERS !!

Please feel free to stop by the museum or call Florence Prickett at 715-795-2145.

Located on the corner of Hwy N and Lake Road Check the BAHA website for any upcoming events (http://bahamuseum.org/)



The Canoe built by Jack Gribble is now on display at the BAHA Museum.

You MUST stop in and see it. What an accomplishment by this gentleman.

Follow us on Facebook

FLOWER'S ADVENTURES

Flower, our Museum mascot, has been traveling throughout the exhibits in search of his next great adventure. Let's see what he's up to...

It looks like Flower has returned to the duck boat after spending the 4th of July weekend roaming through the whole MacQuarry exhibit. He was amazed by all of the books that he found on the shelves; they were all filled with stories about Gordon's hunting and fishing adventures. Since many of those adventures took place in the Eau Claire Lakes area, Flower decided to spend time reading some of those stories to his little friend, Stinky. He says you'll enjoy reading them, too! Here's a list of books that include Gordon MacQuarrie's full length articles and newspaper columns:

- Stories of the Old Duck Hunter and Other Drivel. Stackpole Company. 1967
- Stories of the Old Duck Hunter and Other Drivel. Complied and edited by Zack Taylor. Commemorative Edition. A Reissue by Willow Creek Press, 1979
- TRILOGY: More Stories of the Old Duck Hunters. Complied and edited by Zack Taylor. Willow Creek Press. 1983
- TRILOGY: Stories of the Old Duck Hunter and Other Drivel. Complied and edited by Zack Taylor. A Reissue by Willow Creek Press, 1985
- TRILOGY: The Last Stories of the Old Duck Hunters. Complied and edited by Zack Taylor. Willow Creek Press. 1985
- MacQuarrie Miscellany. Complied and edited by Zack Taylor. Willow Creek Press. 1987
- Fly Fishing with MacQuarrie. Complied and edited by Zack Taylor. Willow Creek Press. 1995
- The Gordon MacQuarrie Sporting Treasury. Complied and edited by Zack Taylor. Willow Creek Press. 1998
- Gordon MacQuarrie. The Story of an Old Duck Hunter. Keith Crowley. Wisconsin Historical Society Press. 2003.
- Right Off The Reel. Select Columns from Milwaukee Journal, 1936-1956. Compiled and Edited by Dave Evenson, Barnes Area Historical Association. 2018
- Dogs, Drink and Drivel. Select Columns from Milwaukee Journal, 1936-1956. Compiled and Edited by Dave Evenson, Barnes Area Historical Association. 2019

Follow in famous outdoors writer's footsteps through St. Croix headwaters

Annual tour offered of area where Gordon MacQuarrie hunted, fished, and wrote.



www.stcroix360.com

https://www.stcroix360.com/2022/07/follow-in-famousoutdoors-writers-footsteps-through-st-croix-headwatersregion/



See Flower's Adventure Story Below



WHERE WILL FLOWER GO NEXT?



IT'S "SAFE SUMMER" TIME

Paddle Board Safety Tips:

- Wear a lifejacket! More than 90% of boat fatalities related to drowning involve victims not wearing life jackets, you need one for your safety. You also need one because Wisconsin law, as well as U.S. Coast Guard law, treats paddleboards the same as kayaks and canoes. This means there must be a personal flotation device for each person on board. However, the best way to obey this law and to ensure your safety is to just wear the life jacket.
- Carry a whistle
- Be a competent swimmer
- Know how to self-rescue
- Know how to tow another board
- Know the local regulations and navigation rules
- Understand the elements and hazards winds, tidal ranges, current, terrain
- Know when to wear a leash
- Be defensive don't go where you aren't supposed to be and avoid other swimmers, boaters, paddleboards
- Use proper blade angle to be the most efficient paddle boarder
- take a safety course, <u>Paddling Safety Course [exit DNR]</u>



BARNES VFW & BARNES AUXILIARY - POST 8329

- August 20th VFW Car Show / VFW Auxiliary Meat Raffle/50-50 Raffle
- September 3rd VFW Turkey Shoot / VFW Auxiliary Serving Nacho's and Popcorn
- September 10th VFW Raffle
- November 11th Honoring Veteran's Day and the 75th Anniversary of the Barnes VFW Auxiliary. Thanksgiving Dinner will be served and all Veterans are welcome !!
- November 12th VFW Auxiliary Christmas Bazaar
- December 6th VFW Auxiliary Christmas Dinner





- COME OUT - HAVE SOME FUN -HELP SUPPORT OUR CLUBS AND HISTORY







VFW is offering advertising on the LED messaging board The sign can be rented by the week

For further information and rates please contact Tam Larson 715-795-2402

WHAT'S UP



PUBLIC NOTICE:

The Pigeon Lake Road project is now complete. Thank you to all the folks that worked so hard to bring the road back.

If you have any questions, please contact: Mark Jerome - Director of Public Works: 715-580-0115

LOOKS FANTASTIC !



Friends of the Eau Claire Lakes Area, officially registered as Property Owners Association, Inc. Barnes/Eau Claire Lakes Area, is a voluntary group of year-round and seasonal residents and visitors interested in preserving the beautiful environment in this remarkable corner of northwest Wisconsin. The local water quality is listed in the top 10% of all Wisconsin waters and we have a dedicated group of volunteers who monitor the water quality and educate the population on how to maintain this remarkable asset. We work with local governments, local businesses, and environmental organizations to advance our objectives.

Our organization has developed and funded an award-winning educational program with the Drummond Area School District that takes middle school students to the outdoors for hands-on learning. We sponsor programs and seminars for adults in the community about everything from cooking to successful fishing to maintaining septic systems. We initiated a cooperative program with the Town of Barnes to develop and fund an effective boat landing watercraft inspection program to protect the lakes from invasive species. Our members volunteer to inspect the shorelines for any signs of invasive species and work with the Wisconsin Department of Natural Resources in control efforts.

We always welcome suggestions on how we can improve our organization and better serve the people in our impact area (please contact us at eauclairefriends@gmail.com). We encourage you to officially join our organization.

Kevin Shriver President

Find us on Facebook and the TownOfBarnesWI.gov website Proud to Co-Sponsor the MacQuarrie Pilgrimage and Tour August 2022

ARE YOU READY

BACK TO SCHOOL?

FOR.



GENEALOGY

It is so important to have a connection with your family tree. Not only does gathering information make it easier for your children to pick up the process, it will spark something in you that you didn't realize you were looking for.

Start with your immediate family, branch to your grandparents and then just keep reaching further back.

Several websites are out there to help start your project:

Ancestry.com Genealogy.com My Heritage.com FamilySearch.org

Start your Family Tree Today. Don't wait!

Your loved ones won't always be there to tell the stories and provide the information.





Supplies:

- Pencils and sharpeners, paper, notebooks, Calculators, laptops, Crayons, pens, rulers, erasers, and so on.
- New Clothes
- Sports stuff
- Shoes
- Back packs



MAKI'S CAFÉ

NOW OPEN THURSDAY TROUGH MONDAY 7:00 a.m. to 2:00 p.m.

Home Cooking, Homemade Pies & Bakery Breakfast & Lunch all day

Normal Business Hours Thursday thru Sun: 7:00 a.m. to 2:00 p.m. Stan & Phyllis (715) 795-3144

Also selling Bob & Steve's Firewood (715) 795-3144 or (715) 558-6308 3720 Cty Hwy N, Barnes, WI 54873

KEN SENSKE (JR) 8/2 ANDY LYNCH 8/2 **BARB DENTICI - 8/3** PEGGY (PEASE) McCAUGHN - 8/7 **ARLENE HASKINS - 8/7** JULIA (HORN) FRIERMOOD - 8/8 **BUTCH SARKAUSKAS - 8/8** GAYLON HEISE - 8/10 **DANIELLE BOSWELL - 8/12** JIMMY JOHNSON - 8/13 **DARYL CHRISTENSON - 8/15 DIANE RUPNOW—8/16** EDWARD L. HART - 8/18 AMANDA VANDOORN - 8/18 PENNY GUSTAFSON PIERCE - 8/24 **BERNICE HASKINS - 8/26** ALYSSA FRIERMOOD - 8/29 LINDA FINK - 8/30 SAMANTHA SARKAUSKAS - 8/31

HAPPY ANNIVERSARY

STEVE & JULIE MACIOSEK 8/1 - 13 Yrs ROB & KELLY LUNCH 8/2 - 36 Yrs GARY & JULIA FRIERMOOD 8/15 - 41 Yrs

Happy Birthday & Happy Anniversary to everyone we missed

WISH SOMEONE A HAPPY BIRTHDAY, HAPPY ANNIVERSARY, HAPPY RETIREMENT, OR JUST A HAPPY DAY!

SUBMIT TO: barnesnotesandnews@gmail.com

;@@`@@`@@`@@

ANCHOR YOUR BOATS HERE



J&M Storage Jeff Johnson

53060 Hwy 27 Barnes, WI 54873 Phone: 612-803-0775

STORAGE FOR:

Personal Items, Boats, Pontoons, ATV's, Snowmobiles, Personal Watercraft and Dry Indoor Storage PLUS Winterizing and Cleaning Available



Justin Christenson

General Contractor

CHRISTENSON CONSTRUCTION

New Homes • Remodeling • Roofing • Siding • Decks Fully Insured - License #1163070 (715) 580-0367 • jchristensonconstruction@gmail.com www.jchristensonconstruction.com

Del Jerome DBA Jerome Excavating, LLC

Small loads of gravel, topsoil & rock Stump Removal Mini Excavator, Skid-steer, Small Dump Truck

> 715-739-6245 or 715-580-0216 9185 Cty Hwy N Drummond, WI 54832 Email: deljerome@chegnet.net

> > FREE ESTIMATES BONDED & INSURED

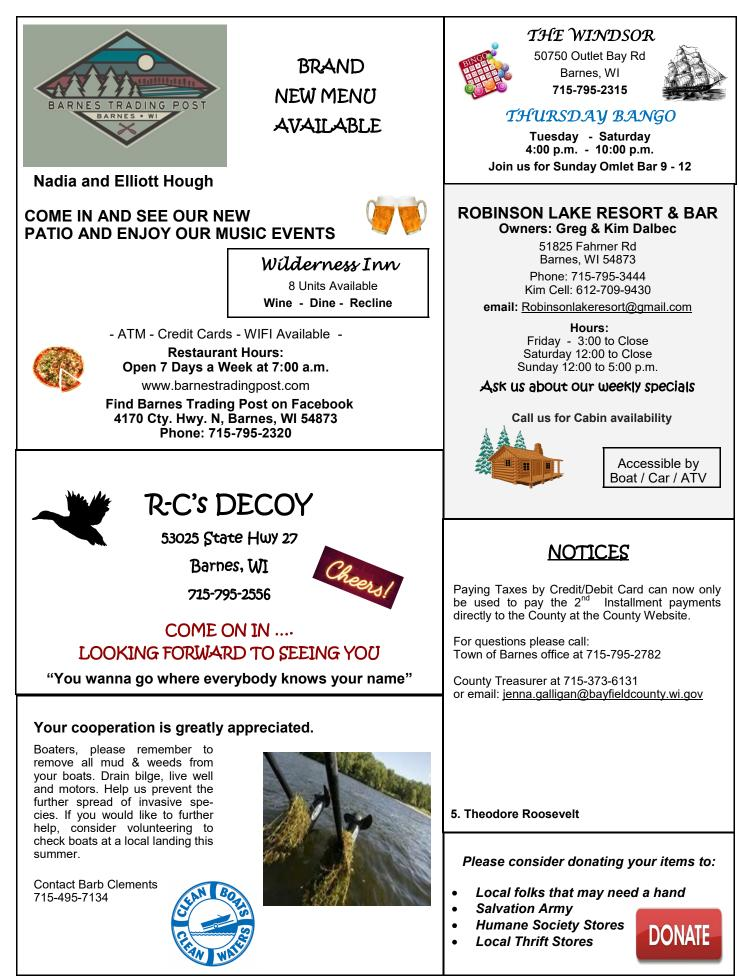
Deer Grove Resort

On Upper Eau Claire Lake Jeff and Maureen Fullington Owners

3225 Deer Grove Road Barnes, Wisconsin 54873

715-795-2526 715-235-9741

deergroveresort@charter.net deergroveresort.com



OBITUARIES: Remembering Loved Ones Lost



WE'LL MISS YOU SHOOTER.

Steve Carl Harvey, age 72, of Colfax, WI passed away unexpectedly, but peacefully at his home on Saturday, July 2, 2022.

Steve was born September 16, 1949 in Menomonie, WI to Gilbert and Agnes Harvey. He grew up in the Menomonie area and graduated from high school in 1967.

Steve was united in marriage to Lynn Leinenkugel on June 6, 1987. He loved fishing, hunting, mowing the lawn and snow plowing for the neighbors.

Steve is survived by his wife Lynn and a brother Allen Harvey of Cable, WI.

At Steve's request no official services will be held, but he requests that you raise a glass or a bottle (preferably a Leinies Light) in his memory. Here's to you Sir !



Robert Palmquist Jr., age 85, of Eau Claire, passed away Saturday, June 25, 2022 peacefully at home surrounded by the love of his family.

He was born in Barron, WI to Oscar & Minnie Palmquist. He was raised in Barron and when his father died, his mother remarried Rienholt Fahlgren. Reinholt "Slim" raised him when his mother became ill and died.

Robert married his high school sweetheart, Patricia Morehouse, of 67 years, in Mondovi, WI. They resided in Barron, WI and farmed his family farm. After they had their first son Robert Jr. they moved to Eau Claire and then had Barbara, Michael and Tammi.

Coming to Eau Claire he started his own business, Palmquist Plastering and Drywall, he had found his niche and was passionate about his work. He took pride in his craftsmanship and taught his two sons the business and enjoyed working with them. Along

with his work he loved spending time at the family cabin in Barnes, WI, which was his second home. When he decided to retire, he ended up starting the family business back up in Barnes, WI. He enjoyed motorcycling, snowmobiling, boating, old cars, deer hunting, watching the Packers and most of all just spending time with his family and friends. He was a fun, loving, kind, supportive, funny, very generous, genuine and good hearted man.

Robert is survived by his loving devoted wife Patricia; two daughters Barbara (Kevin) McDonald and Tammi (Craig Gibson) Palmquist; son Michael Palmquist; 5 grandchildren; 4 great grandchildren; many extended family members; and countless friends.

Several loved ones were awaiting his heavenly arrival, his son Robert Jr; parents; step father; grandparents; 3 brothers; a sister; in-laws; extended family; and many close friends.

We will miss our husband, father, grandfather, brother, uncle and friend. "Love you, bye, for now".

A special thank you to HSHS St. Joseph's Hospice for their professionalism and medical care.

A private burial is planned at a later date for family only. A Celebration of life will be held Sunday, July 24, 2022 at the VFW on 2900 Folsom St, Eau Claire, WI from 1:00 p.m. to 4:00 p.m.

We are so grateful for your outpouring of love, support, heartfelt and thoughtful words, memorial and monetary gifts given in Bob's memory. May God Bless you all for your overwhelming care and kindness. Please accept this message as a token of our sincere gratitude as no acknowledgement will be sent.

The family of Robert W. Palmquist Sr.

To send flowers to the family or plant a tree in memory of Robert W "Bob" Palmquist Sr., please visit our <u>Heartfelt Sympathies Store</u>.



OBITUARIES: Remembering Loved Ones Lost



CLEMENT DOUGLAS BLUEM

Eau Claire, WI—With the care and comfort of family, Clem passed on July 3, 2022.

Clem was born in the town of Drammen in 1937 to Alex and Josephine Bluem where he was raised with the 'good old farm life'. Many of his hardworking ethics, love of gardening, and pride in his lawn care were formed here. In 1957, Clem met a young girl named Ginger on Water Street. She fell in love with this kind, quiet, loving man with a dry sense of humor and they wed in 1959. Their strong earthly love and commitment endured for 62 years, 11 months, 3 days with each day better than the last. His love lives on in her heart and in his children Colleen, Michael, and Melinda.

In his younger days, Clem worked at the Farmer Store as a delivery person. He then moved to the Red Owl Grocery Store where he was the Produce Manager. In 1967 Clem started the core of his career years with US Rubber Uniroyal building tires. He took great pride that every tire he produced was worthy of his name attached to it. In 1992 Uniroyal

shut its doors and Clem took employment with L&M Mailing Delivery Services. He finished his working years as a security guard with Wackenhut and then retired in 2006.

But Clem was not all work and no play. Clem was an avid bowler, bowling in several leagues a week. Clem found great joy in bowling. He started in 1959 with an average of 124 and ended his bowling career in 2006 with an average of 209. Each year he participated in numerous tournaments; local, state, and national. Numerous memorable moments resulted. The Milwaukee Hollar House was a favorite and a repeat experience. (mmmm. Good times.....Good times indeed).

He served as City Bowling Secretary for 19 years where he got to know nearly every league bowler in the city. Clem also got to know many young bowlers and coach them during his active years with the Jr Bowling League at Wagner's 66 ½ Lanes. Clem advanced his coaching skills by attending the Dick Ritger's Academy for Coaches where he trained to become a Bowling Board Certified Instructor. His knowledge and talent helped many a bowler, young and old, to improve their game and their score.

During his free time Clem also found time to drive the equipment truck and bus for the Sundowners Drum and Bugle Corps during the summer weekends of 1974 and 1975. He enjoyed the music, the competitions, the travel, but most of all, he enjoyed the great kids who worked so hard for the performance.

Clem was part of a card club where they played "500", but his favorite card game was "Barboo" with his family. As a true Wisconsinite, he loved his sports; Packers, Badgers, and Brewers, and of course a good ole Friday Fish Fry.

A member of St James the Greater Church, his faith was strong. God his rock. Jesus his Savior. Even through Covid season he devoutly attended church via televised services until he could sit in the pews again and attended every week showing his faith was stronger than Covid (which he never contracted).

Unfortunately, Clem developed Parkinson's and mild dementia due to age. Over the years this took a toll on his health and, with loving family and the recent help of the wonderful Mayo Hospice organization, was guided to gain his wings.

Clem is preceded in death by his parents Alex and Josephine (Risler) Bluem. Siblings Kenny and wife Helen, Marcy and wife MaryAnn, Bill and wife Sylvia. His in-laws George and Ferris Wright, Joyce and husband Ed Johnston, Idabelle Wright, Bob and wife Dorothy Wright, Jim and wife Sonja Wright, Jerry and wife Patti Wright and Bob Lawrence.

He is survived by his Beautiful Wife Ginger (Wright). Three Terrific Children; Colleen (Bill) Sarkauskas, Michael (Lisa), and Melinda (Steven) Santineau. Eight Fabulous Grandchildren; Alex (Theresa), Justin, Christopher, Samantha, Riley, Drake, Ferris, Eben, and 1 Great Grandson (who put a twinkle in his eye) Gavin. Loving Sisters Frances (Delmar) Travis, Dorothy (Russ) Pederson. Awesome Sister-in-law Barbara Lawrence, Fantastic Brother-in-laws Tom (June) Wright, George (Brenda) Wright. Many Beautiful nieces and nephews, and a blessing of too many friends to count. Clem's family was his Pride and Joy - and the feeling is mutual.



ANNE HANKE - April 17, 1928 to August 3, 2022 - Eagle River, WI

Ann C. Hanke, age 94, passed away peacefully Wednesday August 3, 2022. She was born in Eagle River, WI on April 17, 1928 to John and Kazimera (Kate) Sarkauskas.

Ann had a proud 53 year career as business manager at Nelson's Ace Hardware. She will be remembered most for her jovial personality, her love of family, fishing, and cabin time at Perch Lake.

Ann is survived by numerous nieces and nephews. She was preceded in death by her husband Raymond (Moe) Hanke, parents, brothers Francis (Frank), Edmund (Eddie), and Anthony (Tony) Sarkauskas, and sister Bernice Cummings.

A private funday gathering of family and friends will be held at the family homestead in the town of Cloverland.

Farewell Aunt "Annie" - What an incredible woman you were. You always treated me as one of your own. You had a heart the size of Heaven and just as much room for love. You will be truly missed by so many. We love you and you are forever in our hearts.

SOMETIMES.....OUR LOVED ONES HAVE PAWS. OUR DEEPEST SYMPATHIES IN THE LOSS OF YOUR FURRY FRIEND

" It's hard to forget someone who gave you so much to remember"



GEORGIA'S BARNES BOOK CLUB The August book is "Death on the Nile" "HAPPINESS IS HOMEMADE" By: Agatha Christie Come in and enjoy We meet the 4th Monday of each month at 1:30 p.m. at the Tuesday & Wednesday open at 3PM Barnes Town Hall. Anyone is welcome to join our sharing session, Monday, Thurs, Friday & Saturday open at 11AM all you have to do is show up. **Closed on Sunday** Books are available at the Hayward Community Library, just ask Ellison Lake Rd, Barnes, WI at the desk for the Barnes Book Club selection. Phone: 715-795-2121 The September book is "Neither Wolf or Dog" by Kent Nerburn NEW MENU NIGHTLY SPECIALS 5PM-10PM Monday AYCE Hand-Breaded Shrimp \$14.99 Tuesday 1/4# Burger Baskets \$6.99 3893 County Hwy N Barnes, WI 54873 Wednesday Steak Sandwich \$14.99 715-795-2155 Tiffanyssalon@hotmail.com Thursday Taco Thursday \$3.00 Full Hair Salon / Redkin Products Friday AYCE Fish Fry \$14.99 Ribs! Half Rack \$13.99 | Full Rack \$16.99 Saturday Monday - 9:00 AM - 5:00 PM Tuesday - 9:00 AM - 5:00 PM Wednesday - 9:00 AM - 5:00 PM Thursday - 9:00 AM - 5:00 PM Friday - 9:00 AM - 5:00 PM Saturday - CLOSED Sunday - CLOSED BARNESTORMERS IT'S TIME TO TAKE AN INTEREST IN OUR **Barnes WI Snowmobile Club** TOWN ! LAKE COUNTRY We would love to have you!!!! **ATV CLUB** Check us out on Facebook **GET INVOLVED** 3025 East Shore Road JOIN A CLUB Barnes, WI 54873 HELP MONITOR OR CLEAN UP THE BOAT



LANDINGS

WRITE TO THE TOWN

OFFICE WITH YOUR.

CONCERNS OR SEND

THEM TO ME.

WE NEED YOUR HELP

WE CAN'T DO IT

ALONE

WE NEED YOU TO CARE

Commercial \$ 25 Family \$15 Single \$ 10

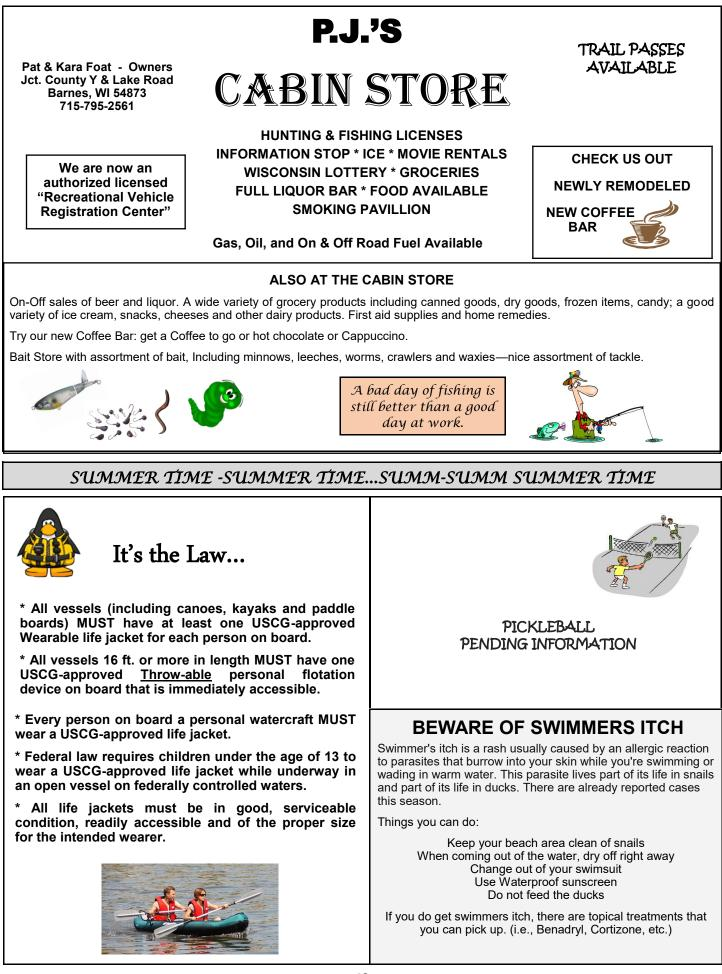
Dues:

Paul Solberg, President Vice President: Jeff Johnson Treasurer: Bill Webb Secretary: Kelly Webb

17

BARNES, WI

1972



AUGUST REMINISCING - LOCAL CELEBRITIES



Sarah Frint, age 16, from Barnes and a flute player at Drummond High School, was nominated this spring by band director Quint Schultz to take part in a state-wide honors band. Students are nominated based on playing ability and the band directors' knowledge of which students would take full advantage of the learning experience being offered.

Wisconsin Ambassadors of Music (WAM) will include both a band and a choir made up of about 180 Wisconsin High School students from across the state. The students will practice assigned music individually and then meet for a band camp in June of 2023. After the camp, they will perform a concert for parents and the community and then leave for a 2 week tour of Europe, where they will perform concerts in 5 countries. Concert stops will be made in England, France, Switzerland, Germany and Austria.

Along with the concerts, students will take tours and visit sites such as the Tower of London, Big Ben, Notre Dame, the Eiffel Tower, the Alps, Dachau Concentration Camp and more. Sarah is also hoping for a chance to meet up with her European family -- 8 foreign exchange students that her grandparents have hosted over the years.

Sarah started playing flute in 5th grade. She has taken part in an area Middle School Honors Band, a High School Honors Band held both at UW Superior and Northwestern High School in Maple, WI. Sarah has also brought home first place medals for solos and a duet performed at contest and was presented with the 2022 Outstanding Musicianship Award at the spring band concert. Along with the Drummond High School Band, she enjoys marching in the Bayfield Apple Festival every year and is usually found on the pep band stage during Drummond home basketball games.

Congratulations Sarah for these amazing accomplishments. We can't wait to see pictures and hear stories from your upcoming adventures.

WE ARE SO PROUD OF YOU !!!







<u>NOTE:</u> WAM is doing a fundraiser for the trip to Europe. For \$36, you get 5 cards for Ultimate car washes at Kwik Trip. The order form is at Jim's Bait. Payment is due at the time of ordering...cash or check. Order is placed as soon as the order sheet is full. Fundraiser will go on until the trip begins.

THANKS FOR YOUR SUPPORT

DRUMMOND LAKE CAMPGROUND Drummond, WI The lower campground is OPEN for Reservations !!

IF YOU NEED HELP WITH RESERVATIONS—PLEASE GO TO OUR SITE, CALL OR EMAIL US ANYTIME!

DRUMSITEWI@GMAIL.COM / Phone 715-739-6290 DRUMMONDLAKECAMPGROUND.COM

JUSTA FRIENDLY REMINDER:

WE DO NOT TAKE ADVANCE RESERVATIONS FOR THE NEXT YEAR. EVERY-ONE HAS THAT OPPORTUNITY THE FIRST BUSINESS DAY AFTER THE NEW YEAR.

THANK YOU TO ALL OF OUR TOWN CREW, CONTRACTORS AND LOYAL CAMPERS FOR MAKING THIS HAPPEN.





AUGUST REMINISCING - LOCAL HEROS



Captain Berkeley Wells Hall, Fighter Pilot U.S. Navy Two wars without a scratch.... (Korea and Vietnam) can't say the same about the planes !

We're working on this story and will add the update as soon as possible.

Thanks for your patience

THANK YOU FOR. "GOING GREEN"

Find us at:

TownOfBarnesWI.gov / Community / Barnes Notes and News / 2022 Email: barnesnotesandnews@gmail.com

MORE MEMORIES TO COME

The Barnes Trading Post

Barnes VFW Post 8329

Pease Resort

The Cabin Store

The Enchanted Inn

Hilltop Bar and Grill (Fresh Air Post office)

Boulder Lodge

Tracks (Doorn's; Sages; Grilley's)

Robinson Lake Bar (Fahrner's Resort) Sand Point Supper Club

BAHA Museum (Red White and Blue; Goetz's; Millers)

Barnes Town Hall

Sunset Resort

Ellison's Resort & Sylvia's Tavern

Tiffany's Salon (Debbie's Hair Design)

Jim Johnson Construction

Christenson Construction (5 Generations)

Georgia's (Skoglunds) Lyndale Bay Resort

Tall Pines Bar and Grocery

Traut's Resort

Frontier Supper Club

Cheesie's Lakeview Resort





BARNES AREA HISTORICAL ASSOCIATION NEWS

Greetings!

As the renovation of the Pease One-Room Schoolhouse moves ahead, we continue to search for early schoolhouse items to complete our "replica early 1900s classroom room" within a portion of the building. Artifacts related to all of Barnes' early schoolhouses will be displayed throughout the building, along with historical documents, photographs, collected memories, etc. Our hope is to educate and inspire an understanding of what "life within these schools" was like for students, teachers, and community members.

** If you have any items that might be in need of a "new home", please let me know. They will be warmly welcomed into our schoolhouse and greatly appreciated! I will happily arrange to pick up any items and cover any costs that might be involved. If you have relevant items that are not on our list, please let me know. I'd be interested in learning more about them!

Items being sought for the Pease One-Room School:

- Early US Flag [for wall mount with pole]
- Hand-held slate boards; Erasers & box of chalk
- Organ stool
- Old textbooks K-8 grade levels [pre-1940]
- · Kerosene lamps [wall-mounted style and hanging style]
- Water dispenser [5 gal. pottery with spigot or similar]
- Table model, battery-powered Radio [for "School On the Air" programs]
- Lunch buckets, pails, boxes
- · Globe [pre-40s would be interesting we have one dated to the 70s]
- · Cursive writing scroll and other classroom teaching resources
- Small teacher's desk or table

Thanks for your help! Carol LeBreck (715-795-2540)





BUYING OR SELLING? Elliott Hough Cell: 715-979-1267 Office: 715-634-6237

FOLLOW ME ON facebook

Your Trusted Barnes And Surrounding Area Realtor



<u>THE PET PAGE</u>

MAKE SURE YOU HAVE YOUR PET'S MEDS AND SHOTS UP TO DATE !!

This year is no different than any other so please be sure your pet's shots are up to date, including Lymes, make sure their license is current and that the rabies tag is on their collar. Check the Town of Barnes leash and public area laws to keep your dog safe. If you're just moving to the area, your dog must be on a leash when walking or in public, and, you must have a local License tag. Visitors, please keep your tags up to date and your pet on a leash. You can get the license applications at the Town of Barnes office. Reminder: Kitties need their rabies, distemper, lymes shots and frontline/collars too! (even if they're inside kitties.) SERESTO IS A FANTASTIC PRODUCT FOR CATS AND DOGS.

LOCAL VET INFORMATION: KEEP YOUR VET'S NUMBER HANDY AT ALL TIMES.

NORTHSTAR VETERINARY CLINIC/HOSPITAL Dr. Sammi Pumala # 715-739-6823 52545 Old 63N, Drummond

SEELEY VETERINARY CLINIC Dr. John Mundel # 715-634-5996 12942W County Rd OO, Hayward (Seeley)

"SIR, IT SHOULD BE THE Box that says chewy on it NORTHLAND VETERINARY SERVICES Dr. Monica Brilla # 715-372-5590 8560 Topper Rd, Iron River

HAYWARD ANIMAL HOSPITAL # 715-634-8971 15226W Cty Rd B, Hayward





CAREFUL WHILE GRILLING AROUND YOUR PETS, THEY DON'T KNOW IT'S HOT

BE AWARE OF YOUR PETS PAWS ON THE ROADS THIS SUMMER. AS WITH THE COLD, SNOW AND ICE, THEIR PAWS GET BURNED ON THE HOT PAVEMENT

SHARE YOUR PETS PICTURE

OR

SHARE A STORY ABOUT THEM

When it's your first time at the gym and you're not quite sure how the equipment works:





22



SO GIVE LOVE BACK TO THEM

PLEASE remember to walk with

your dog on the ditch side of you. Walk against traffic and allow room

It's for their safety

for the passing cars.

SPOILED DOG TEST

WISCONSIN BOATING LAWS

UNLAWFUL OPERATION WISCONSIN LAW STATES THAT THESE DANGEROUS OPERATING PRACTICES ARE ILLEGAL:

- Steering toward another object or person in the water and swerving at the last possible moment in order to avoid collision
- Chasing, harassing, or disturbing wildlife with your vessel
- Operating a vessel repeatedly in a circuitous manner within 200 feet of another vessel or person in the water
- Operating a vessel within 100 feet of the shoreline, any dock, raft, pier, or restricted area on any lake at greater than "slow, no wake speed"
- Operating a vessel at greater than "slow, no wake speed" within 100 feet of a swimmer, unless a vessel is assisting a swimmer
- Operating a motorboat, other than a Personal Water Craft, at a speed in excess of "slow, no wake speed" within 100 feet of the shoreline of any lake
- A PWC may not be operated between sunset and sunrise
- A PWC may not be operated at faster than "slow, no wake speed" within:
- 100 feet of any other vessel on any waterbody, including a vessel that is towing a person on water skis, inner tube, wakeboard, or similar device, or operating within 100 feet of the tow rope or person being towed
- 200 feet of shore on any lake
- 100 feet of a dock, pier, raft, or restricted area on any lake
- Steering toward another object or person in the water and swerving at the last possible moment in order to avoid collision
- Chasing, harassing, or disturbing wildlife with a PWC

IT IS ILLEGAL TO DUMP REFUSE, GARBAGE, OR PLASTIC INTO ANY STATE OR FEDERALLY CONTROLLED WATER

REPORT NATURAL RESOURCE VIOLATIONS CALL or TEXT: 1-800-TIP-WDNR (1-800-847-9367) Toll Free-Statewide-24-Hour-Confidential

See Local Ordinance Chapter 8 at www.barnes-wi.com enforced by Town Constable.

Visit www.dnr.wi.gov and www.boat-ed.com/wisconsin

Volunteer Boat Landing Monitors Needed Due to Severe Shortage

Boat landing monitors on Upper, Middle and Lower Eau Claire Lakes, Tomahawk and Robinson Lakes play an important role

in reinforcing state laws preventing the transport of aquatic plants and lake water from lake to lake.

The DNR-funded Clean Boats-Clean Waters Program of the Barnes Aquatic Invasive Species Committee provides funds for hiring boat landing monitors but only if we provide volunteer hours to match 25% of the paid staff hours.

According to Lee Wiesner, Town of Barnes AIS Committee Chair, we are so short of volunteers that we are matching at a rate of 6.8% and this threatens our ability to acquire future continued funding. This summer we have not been able to provide boat landing monitoring at the level needed because of the shortage. Many hours on weekends, the busiest use of the boat landings, are left unstaffed.

Most data point to motor boats and boat trailers as the source of the Eurasian Water Milfoil that has infested Tomahawk, Sandbar and George Lakes and the invasive Curlyleaf Pondweed that has hit Upper and Middle Eau Claire Lakes along with the Eau Claire River from where it starts at Middle to above the lock & dam as it drains toward Lower Eau Claire Lake.

The largest patches of the invasive Eurasian Water Milfoil ai Tomahawk Lake is directly in front of and near the boat landing. The only really massive patches of invasive Curly Leaf Pondweed in Middle Eau Claire Lake are in directly in front of the public boat landing. Despite mechanical, suction removal of much of one patch, using the Barnes BAISS pontoon boat from 8am to noon daily during June, 2017, curly leaf pondweed spread to multiple other sites in Middle Eau Claire Lake and to the Eau Claire River.

We need to fully staff the boat landing monitor positions to prevent further introduction of invasive species. Careful removal of all aquatic plants and lake water watercraft leaving the lakes and reminders by the presence of boat landing monitors is a key preventive step relied upon to halt further spread.

Anyone persons who are interested in becoming a volunteer or paid boat landing monitor should contact Barb Clements, (Barnes AIS Committee Clean Boats/Clean Water Boat Landing Monitor Coordinator). **Call: TBD**



Sometimes.... You just need to sit with a friend and say nothing while staring at the lake.

RESERVED FOR

GARAGE - ESTATE - CRAFT SALES

FOR SALE - HELP WANTED

JOKES - STUFF

... SOMETHING

TOWN OF BARNES TRANSFER SITE & RECYCLING CENTER <u>2018 HOURS OF OPERATION EFFECTIVE: APRIL 1 THROUGH NOVEMBER 1</u> SUMMER HOURS: Wednesday, Saturday & Sunday 8:00 a.m. to 2:00 p.m.

Disposable Fees: 13 GAL Bags: \$ 3.00 / 33 GAL Bags: \$4.00 / 55 GAL Bags \$ 5.00 NO HAZARDOUS DISPOSALS/ITEMS

Call the site at 715-795-2244 before bringing in large items. SORRY—WE CANNOT ACCEPT TRASH OR RECYCLING FROM BUSINESSES

EMPTY REFRIGERATORS, FREEZERS, WINDOW AIR CONDITIONERS (Full Size) \$ 20.00 EMPTY REFRIGERATORS, FREEZERS (SMALL) \$15.00 PROPANE TANKS: MUST BE EMPTY / NO CHARGE STUFFED CHAIRS; \$10 COUCHES/LOVESEAT/RECLINER/TABLES; \$ 30.00 EACH MATTRESS/BOX SPRING-ANY SIZE \$20.00 EACH HIDE-A-BED/SLEEP SOFA: \$25.00 W/O MATTRESS / \$45.00 WITH MATTRESS TIRES: CAR/LIGHT TRUCK 5.00 EACH LARGE TIRES: TRUCK/TRACTOR -- \$\$ DETERMINED BY ATTENDANT TELEVISIONS AND COMPUTER EQUIPMENT NOW CHARGED BY WEIGHT, NOT SIZE MISC. FURNITURE; \$5.00 1 MISC ITEMS NOT LISTED DETERMINED BY ATTENDANT PLASTIC LAWN CHAIRS: SMALL \$ 2 EA / LARGE \$ 3 EA / TABLES \$4 EACH CARPETING, PADDING, RUGS, DEPENDING ON SIZE; \$10.00 AND UP DEHUMIDIFIERS / COMPLRESSORS \$ 15 EACH FLOURESCENT BULBS 8 FOOT; \$5.00 EACH FLOURESCENT BULBS 4 FOOT; \$2.00 EACH FLOURESCENT BULBS LESS THAN 4 FOOT; \$1.00 EACH CFL BULBS (IN DESIGNATED BOX); \$1.00 EACH BATTERIES; FREE ELECTRICAL APPLIANCES: (STOVE, WASHER, DRYER, MICROWAVE, WATER HEATER) FREE METAL, GRASS CLIPPINGS, PINE NEEDELS, BRUSH AND CLEAN WOOD: FREE

BRUSH AREA OPEN ACROSS CTY HYW N FROM THE TRANSFER STATION

Please, only "natural" brush, branches, trees, and stumps

PLEASE BE SURE TO CHECK THE FIRE DANGER BEFORE BURNING ANYTHING. THANK YOU !!

RECYLCLING MYTHS AND FACTS:

The most common items to be recycled are: Mail, paper, glass bottles & jars, aluminum, stell & tin cans, plastic bottles, jugs and tubs.

Myth: Any plastic can be recycled

Fact: Only plastic bottles, jars, jubs, tubs with a # 1,2,5 are recyclable. Plastic buckets / pails and lids are not

- <u>Myth:</u> Plastic bags, electronics, medical waste, Styrofoam, plastic totes, lawn chairs, empty oil containers, Amazon/ USPSshipping bags, pots and pans can be recycled.
- Fact: NONE of these are to go into the recycle bins
- Myth: Any item placed in the recycle bin will be recycled
- **Fact:** This is "wish-cycling". Too much contamination will cause the bin to be emptied in the landfill and fines will be levied to the transfer station.
- Myth: It is ok to place small amounts of food waste (garbage) in recycle bins
- Fact: ALL ITEMS MUST BE CLEAN Nothing with food waste, grease, etc. is recyclable
- <u>Myth:</u> Plates, bowls, cups, saucers, glassware are cyclable
- **Fact:** They are not. This includes dirty paper plates/plastic ware and solo cups

ITEMS NOT ACCEPTED AT THE BARNES TRANSFER STATION: Paint, moto oil, gas, explosives, fireworks, ammunition, flammables, antifreeze, lubricants, corrosives, etc. Ask attendant if in doubt. Keep foods and liquids out of recycling. No loose plastic bags, bagged recyclables or Styrofoam.

EVERY TUESDAY

All cardboard boxes mut be flattened and 3x3 ft or smaller. No pizza boxes.

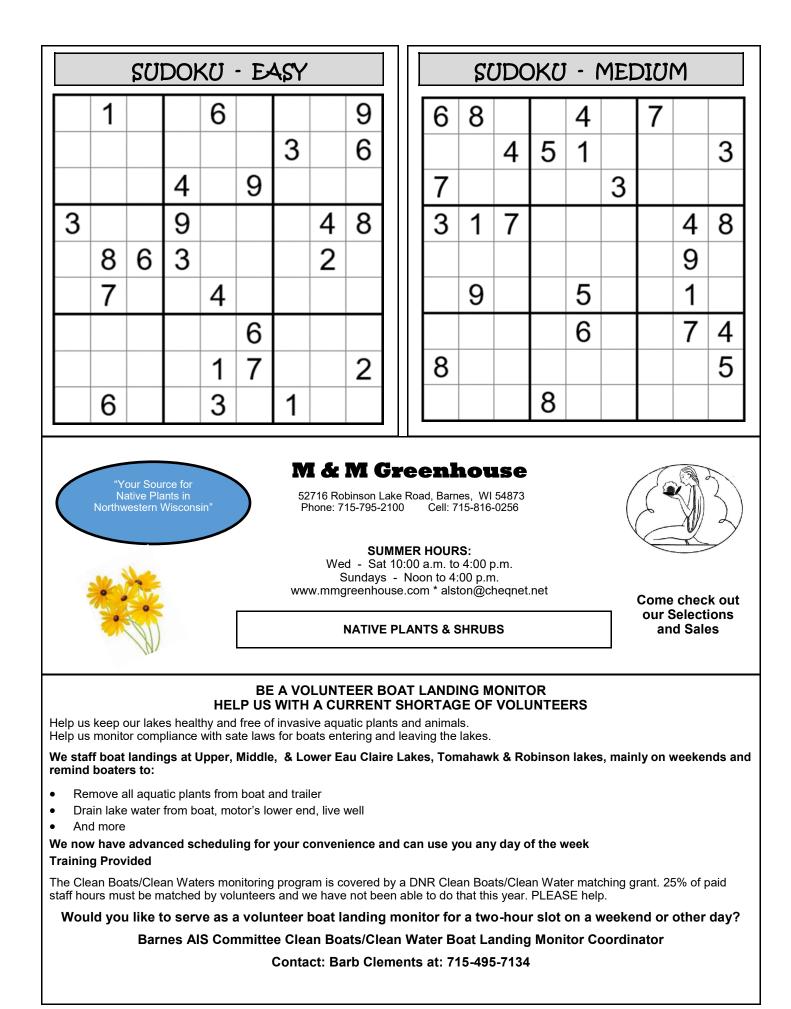
NAMEKAGON TRANSIT BAYFIELD COUNTY ROUTE

Bayfield County and Namekagon Transit are providing a route to serve the southern part of Bayfield County. The route originates in the Barnes area then picks up riders in Drummond and Cable, continuing into the Hayward area. Passengers will then have the ability to transfer to a "circular route" in Hayward, where they can travel from store to store or from one address to another, including the courthouse and various medical facilities. The cost for the service is \$1.00 one way and \$0.50 for seniors and persons with disabilities who have a Transit ID card. You **must** call by 1:00 p.m. the previous day to schedule a ride.

If you would like to have an application sent to you for a reduced fare or have any questions, please call Namakagon Transit toll free at (866) 295-9599 or 715-634-6633.



- 9:50 Leaves the Barnes Community Center
- 10:10 Leaves the Drummond Library and Senior Housing
- 10:45 Leaves the Cable area/Rondeau Market
- 11:00 Arrive in Hayward at the Hayward Area Memorial Hospital
- 1:00 Begin return trip to Cable, Drummond and Barnes with stops as needed



BARNES FIRE DEPARTMENT and AMBULANCE 5005 County Hwy N, Barnes, WI 54873 715-795-2424 for Non Emergency Calls



Fire Chief - Brock Friermood

Volunteer Members: Richard Renz Robert Skweres Damian VonFrank Greg Strasser Jacob Larson Jennifer Peterson Josh Peterson Leevi Frint Roseanne Peterson Whitney Jeanetta Zack Zepczyk

Ambulance - Brett Friermood Volunteer Members:





THANK YOU FOR YOUR DEDICATION TO KEEPING OUR COMMUNITY SAFE



On Lower Eau Claire Lake 13702 S. Crystal Beach Road Gordon, WI 54838 Phone: 715-376-2322 Web Site: forestpoint.com



Barnes/Gordon Wednesday Night Men's League Call Dick or Andrea at 715-376-2322 for tentative start date and additional information.

Men's Tuesday Morning Scramble

All men are invited to come and have fun golfing in this scramble. No sign up needed, just come! \$ 3.00 entry fee. Call course for more info at: 715-376-2322

- THURSDAYS -TWO PEOPLE FOR THE PRICE OF ONE "MUST BRING THIS COUPON" In order to qualify for the "two for one" pricing

Thank you. Forest Point Resort & Golf Club

Monday Night Couples League

Contact Sharon Hough 715-795-2320 for info

Come and play our well kept 36 par golf course Clubs, pull carts and riding carts available to rent Full bar-Game Room-Cabins Available Lakefront Beach w/Sandy Bottom—Playground

REMINDER:

Please have your ads, articles or stories to the paper by the 20th of each month to ensure placement in the next month's issue.

We will try to accommodate items received after the 20th. (please note that we do have certain items that cannot be received until just before issuance and spots are reserved for these monthly entries.)

Email any items you may have to: Julie (Friermood) Sarkauskas at <u>barnesnotesandnews@gmail.com</u> or call: 715-795-2775

THE DRUMMOND LIBRARY



Free Wi-Fi throughout the building HOURS: Monday: Closed

Tuesday: 10-5 Wednesday: 10-5 Thursday: 10-6 Friday: 10-5 Saturday: 9-1 Sunday: Closed





ADDRESS: 14990 Superior St, Drummond, WI 54832 PHONE: (715) 739-6290

BAYFIELD COUNTY

Bayfield County is recruiting for an additional Youth Services and Support Coordinator. We are interested in finding the right individual to work with families; please share this with anyone you think would make a quality case manager, as it could really help the search!

https://www.governmentjobs.com/careers/bayfieldco/jobs/3580102/youth-support-and-services-coordinator

The Children's Long-Term Support (CLTS) Waiver Program is a Home and Community-Based Service (HCBS) Waiver that provides Medicaid funding for children who have substantial limitations in their daily activities and need support to remain in their home or community.

Historically, there was a waiting list for CLTS. Wisconsin Department of Health Services (DHS) established the continuous enrollment initiative in 2021.

Continuous enrollment is a process that helps kids join the CLTS Program faster. This new initiative has allowed Bayfield County to serve many more children with disabilities. It has been a challenging time for the Support and Service Coordinator to keep pace with the number of children on the case load who need service coordination.

If you have any questions regarding Bayfield County Programs, please contact:

Carrie Linder, CSW Aging & Disability Services Manager

Carrie.linder@bayfieldcounty.wi.gov

Please note Bayfield County Human Service email addresses have changed as of 01/25/21.

Aging and Disability Resource Center of the North Bayfield County Department of Human Services PO Box 100 117 East 5th St. Washburn, WI 54891 Phone: 715-373-3350



THANK YOU

DRUMMOND FIREFIGHTERS

Sitting top: Addie Arens

Back Row left of cab:

- 1. Dan Johnson 2. Mark Jerome
- 3. Roy Bloom

Front Row Left of Cab:

- 1. Richard Dahl
- 2. David Todus
- 3. Klara Gierczic
- 4. Amy Kohlwey 5. Jim Mortenson
- 6. Jeff Hurula (Kneeling)

Back Row Right of Cab

- 1, Wade Spears
- 2. Tim DeChant
- 3. Dean Johnson
- 4. Kyle Willamson

Front Row Right of Cab:

- 1. Del Jerome
- 2. Rodger Larsen
- Mike Arens
 Lester Watters
- 5. Zach Manthey



4. The 13 original colonies

WISCONSIN FAMILY AND CAREGIVER SUPPORT ALLIANCE BAYFIELD COUNTY

Contact: Lynn Gall, (608) 266-5743 or Harriet Redman, (920) 968-1742

When a Workforce Shortage Crisis and a Caregiving Crisis Meet

"Wisconsin Working Caregivers: Strategies and Resources for Employers"

For more information, please visit Wisconsin Family Caregiver Support Program (wisconsincaregiver.org).

Madison, WI – The workforce shortage crisis being felt by businesses across Wisconsin includes a characteristic that is often overlooked: The need to support family caregivers in the workplace.

Employers experience a drain on productivity when employees struggle to balance their work lives with the responsibilities of caring for children, aging relatives, or disabled family members. In a recent survey, more than eight in ten employed caregivers in Wisconsin reported having their work life interrupted, resulting in workplace accommodations such as using flex time, reducing work hours, or quitting work entirely.

"Without adequate support, working caregivers and their employers suffer," said Lynn Gall, Family Caregiver Support Programs Manager for the Wisconsin Department of Health Services and member of the survey project conducted by the Wisconsin Family and Caregiver Support Alliance (WFACSA). "The results showed us the challenges faced by working family members and friends a nd the businesses that employ them. Our goal at WFACSA is for every employer in Wisconsin to know about our state's free Aging and Disability Resource Centers (ADRCs), family caregiver support programs, and other community organizations available to help support their employees."

Conducted in partnership with UW-Madison Division of Extension, <u>the Wisconsin Working Caregivers Strategies and Resources</u> <u>for Employers</u> report published by WFACSA provides insight into challenges of recruiting and retaining employees in the current job climate. It also identifies opportunities for businesses to make positive changes simply by tapping resources already available in every Wisconsin community.

Numerous studies, including a <u>Harvard Business</u> School project called "Managing the Future of Work: The Caring Company," note that employers can attract and retain more workers by helping staff balance work and family caregiving responsibilities. Employers may not realize that one in four working-age adults provides care or financial assistance to an older family member or loved one With a disability or long-term such as an adult child, spouse, or other loved one. This means that at least one quarter of potential hires and those currently working are balancing home and job responsibilities in addition to traditional child rearing.

"We learned that a few small changes can transform businesses into a place where employees will want to build a long career," says Harriet Redman, Executive Director of WisconSibs and member of the WFACSA project. "That is why we are excited to share our survey results and open the conversation around the free and low-cost strategies and resources already available to support businesses."

The survey also found that nearly 3/4 of respondents were not meeting their own personal needs, such as taking care of their own health, and 2/3 had difficulty balancing care for someone at home. Seventy-two percent said they were tired or worn out all the time, while 90 percent said their 2 emotional or physical health had worsened since taking on a caregiving role. (2-page synopsis of survey findings here.)

Approximately 40 million Americans are providing care to an adult family member or friend, and nearly 60% of them (approximately 24 million adults) also work a paying job. Even more workers are providing care for a child with disabilities or special healthcare needs. Not only do employed caregivers experience high levels of stress, but their dual roles also impact their careers and employers.

The UW Division of Extension Employed Caregiver Survey is free and available to any employer interested in surveying their own workforce.

Click the "How To Host a Survey" tab at: https://fyi.extension.wisc.edu/agingfriendlycommunities/employed-caregiver-survey/

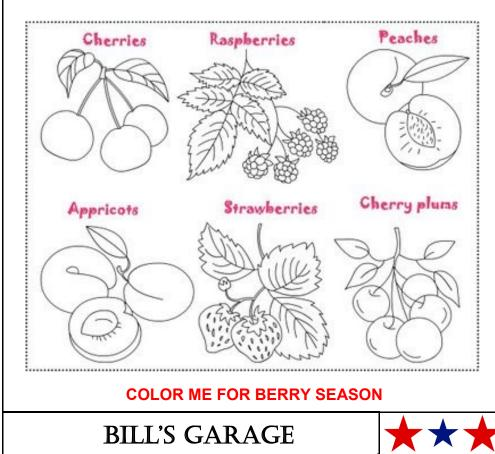
The mission of the <u>Wisconsin Family and Caregiver Support Alliance</u> is to raise awareness of family and caregiver support needs and increase the availability of and access to services and supports - both paid and unpaid - which will keep people across the lifespan engaged in their community as long as they desire. For information about the Alliance and to find resources to support families and provide care for a loved one, visit http://wisconsincaregiver.org/alliance

Carrie Linder, CSW Aging & Disability Services Manager

Carrie.linder@bayfieldcounty.wi.gov



Fluorescent Lamp recycling			WE STILL HAVE BUTTONS !! "THERE IS A BARNES, WISCONSIN"				
Wisconsin's Focus on Energy has sponsored type) recycling program. Residential bulbs car participating local retailers:	rly Ba	Back in the 70's, the Barnes Homemakers Club sold these buttons for fundraisers.					
Hayward - Ace Hardware and Co-op Hardwar Poplar - Poplar Hardware Solon Springs - Solon Springs Mercantile		Tom Van Delist came across one of the buttons in his mothers belongings and decided it was time to bring them back.					
Some 5 million Compact Fluorescent Lamps a annually. While these bulbs save energy and power plants, they also contain mercury and s to the Mercury Product Flow Model developed	reduce the emissions fro should be recycled. Acco d for DNR, an estimated	sin su om ording 263	The buttons were sold to help raise funds to support the new storage building for the Barnes ATV and Snowmobile clubs. Also, for the Barnes Notes and News.				
kilograms (580 lbs) of mercury were released fluorescents in 2000 and this was before the compact fluorescents. The Council on Recycli containing products as one of its priorities for and, where possible, the elimination of the use	e rapid increase in sales ing has chosen mercury- improving management,	of W	The buttons are \$ 3.00 each or 4/\$10.00 We don't want the remaining buttons to sitso let me know when you're ready to get some more!!!				
Focus on Energy has set up a program to faci recycling of fluorescents at over 250 retailers web page has a locater for these businesses (Under 'Store Type', choose the listing for 'CF	throughout the state. Th www.FocusOnEnergy	eir <u>.com</u> .	THANK YOU FOR YOUR SUPPORT IT IS SO GREATLY APPRECIATED				
Eau Claire Lakes Conserva	ation Club		Areas shaded in blue do no have road construction	ot			
The club welcomes volunteers interested individuals	5.						
We hope to see YOU at the nex Questions? Please conta Fred Kawell at 715-379-1	act:			385			
SOME DAYS I DO SEVERAL LOADS OF LAUNDRY, CLEAN THE KITCHEN, MAKE THE BED, MOP THE FLOORS AND HAVE DINNER READY. OTHER DAYS I EAT A BOX OF	A shout out to eve who's ever frant looked for your cell phone talking on it	ically while					
OREOS AND CALL IT A DAY. IT'S ALL ABOUT HAVING BALANCE.	You're my peo	pie.	A helpful guide				
PLANTAIN Use for sting bites, rashe splinters, ar more. It's a great "drawing" pla as it draws things out o you (like venom	gs, es, nd t ant s of		Friend who makes wax and lots of honey				



AUTO & TRUCK REPAIR ASE CERTIFIED & INSURED

48670 US Highway 63 - Drummond, WI Phone: 715-739-6969 HOURS: FORTHCOMING

BATTERIES + TIRES + TIRE REPAIR + TUNE UPS BRAKES + EXHAUST + COOLING SYSTEM FLUSHING OIL CHANGE + LUBRICATION COMPUTER DIAGNOSTICS + STEERING SUSPENSION + TRANSMISSION REPAIRS

> FOR THOSE OF YOU IN THE BARNES AND EAU CLAIRE LAKES AREA



TAKE THE SHORT DRIVE TO DRUMMOND, JUST SOUTH ON US 63



TALK TO BILL KOKAN OVER 30 YEARS EXPERIENCE CARS-VANS-LIGHT TRUCKS

KEEPING THE WHEELS TURNING IN SOUTHERN BAYFIELD COUNTY

.....ONE CAR AT A TIME

Medicare

Vitamin D Brain Wellness Check Seasonal Affective Disorder And more...

Sponsored by: UW Extension University of Wisconsin Bayfield County County Administration Building 117 E. 5th Street Washburn, WI 54891 Phone: 715-373-6104 Fax: 715-373-6304 Office Hours: 8:00 a.m. - 4:00 p.m. Monday through Friday

> Website: http://bayfield.uwex.edu/

ADRC

Hours of Operation: 8:00 - 4:00 Monday through Friday Phone: 1-866-663-3607

> Visit the ADRC office: 117 E. 5th Street Washburn, WI 54891

Appointments are not necessary but are helpful. Website: <u>www.adrc-n-wi.org</u>

Medication Drop boxes in Bayfield County

Sara Wartman, BSN, RN Director/Health Officer Bayfield County Health Department

With support from the Security Health Plan grant and other local funding sources, Bayfield County Health Department has installed three medication drop boxes and three sharps containers throughout the county. The medication drop boxes are located at the Bayfield County Sheriff's Department, Bayfield City Hall and the Iron River community Center. You can now dispose of old or expired medications at these locations.

Accepted Items: Prescription medications, control and noncontrolled medications; over the counter medications; medication samples; vitamins; medicated ointments or lotions; inhaler.

3 Sharps Boxes are also stationed in the area. Contact Bayfield County for locations.

PICK YOUR OWN BERRIES

CHECK OUT LOCAL FARMS at: Bayfield Chamber of Commerce: # 715-779-3335 or www.bayfield.org


There are many "Pick your Own" farms in the Northern Wisconsin area.

Apple Hill Orchard # 715-779-5425 Bayfield Apple Company # 715-779-5700 (mid July - Tart Cherries)

Blue Vista Farm # 715-779-5400 (mid July - August - Raspberries) North Wind Organic Farm # 715-779-3254



FUN AND GAMES FOR KIDS



ACROSS

2. fat layer that keeps some marine mammals warm

5. fish use these to breathe oxygen from the water

6. name for a group of whales

9. ocean dwellers that lay eggs and have bones

- 11. what a shark has instead of bones
- 12. a shark has several rows of these
- 13. what younger whales are called

14. marine animals with soft bodies and no backbone

DOWN

1. small creatures that look like shrimp

3. how a whale or dolphin breathes

4. largest animal in the world

7. bioluminescent animals make their own

8. clams, oysters and scallops are all . . .

10. ocean dwellers that birth live babies and nurse their young

© puzzles-to-print.com

FUN AND GAMES

Across

- 1. Ponder, as advice
- 5. Powerful weapons, for short
- **11**. Dog's dog?
- 14. "NYPD Blue" star Morales
- **15**. "I'm ignoring you!"
- 16. Carder's request
- 17. Young woman
- 18. Fragrant wood
- 19. Refrain syllable
- 20. Marital advice, part 1
- 23. Eats or owns
- 25. "What's more ..."
- 26. Ming collectibles
- 27. Tim's "Aida" collaborator
- **29**. Without face value, as a stock certificate
- 32. Marital advice, part 2
- **35**. Popular mall retailer
- **38**. Cambodian's neighbor
- 39. Dustin's "Midnight Cowboy" role
- **40**. 10-K, for one
- 41. Took in
- 42. Marital advice, part 3
- 44. Coup ____
- 45. Abstract style of the '60s
- 46. Apollo of "Rocky"
- 49. California's Big
- 51. Unit of hope?
- **52**. Marital advice, final part
- 57. Umpire's call
- **58**. "If God be for us, who can be against us?" source
- 59. Celine Dion, e.g.
- 62. Pekoe or Darjeeling
- 63. "____ Fideles" (Christmas carol)
- 64. From the top
- 65. Curvy road shape
- 66. Mister in Portugal
- 67. Administer, as justice

Down

- 1. Gibson or Tormé
- 2. Can. neighbor
- **3**. It might break the camel's back
- 4. Bart's animated sister
- 5. Harry's vice president
- 6. Made noise on the lea
- 7. Earthenware pot
- 8. Not fem.
- 9. Not exactly stimulating
- 10. Large urn
- 11. Routes
- 12. Be in accord
- **13**. Has on
- 21. Citizen of note

1	2	3	4		5	6	7	8	9	10		11	12	13
14	\square	\top			15					\top		16	\top	
17	\top	+			18		\vdash	\vdash		+		19	+	
		20	+	21			\vdash		+	+	22		+	+
23	24			25						26	\vdash	\vdash	+	+
27	+	+	28				29	30	31		+			
32	+	+			33	34				+		35	36	37
38	+	+			39		\vdash				40		+	
41	\square	+		42			\square			43		\square	+	
			44				\vdash			45	\vdash	\vdash	+	
46	47	48						49	50			51	+	+
52	+	+	+	\vdash	53	54	55		+	+	56			
57		+		58					+		59	+	60	61
62		+		63					-		64		-	
65		-		66							67			

Down Continued

- 22. Feather's partner
- 23. Tests the weight of
- 24. Don Ho's "hello"
- 28. Part of a geisha's costume
- 29. Food pkg. information
- 30. About
- 31. Destitute
- 33. Don't quite canter
- 34. O'Hara's digs
- 35. Material for trousers
- 36. Integra maker
- 37. Rocker Tom
- 40. D.C. electee
- 42. Felt hats
- 43. Do a mailroom job
- 44. OED listing
- 46. Hundred, slangily
- 47. Libertines
- 48. James and Kett
- 49. ___ Domingo
- 50. Racing family name
- 53. Took the train
- **54**. Some FBI employees
- 55. Allergic symptom, perhaps
- 56. Wax-covered cheese
- 60. Dog's doc
- **61**. What the Grand Canyon often inspires

5 QUESTIONS TO TEST YOUR HISTORICAL KNOWLEDGE

Question 1 : The United States bought Alaska from which country?

Question 2 : Who was the fourth president of the United States?

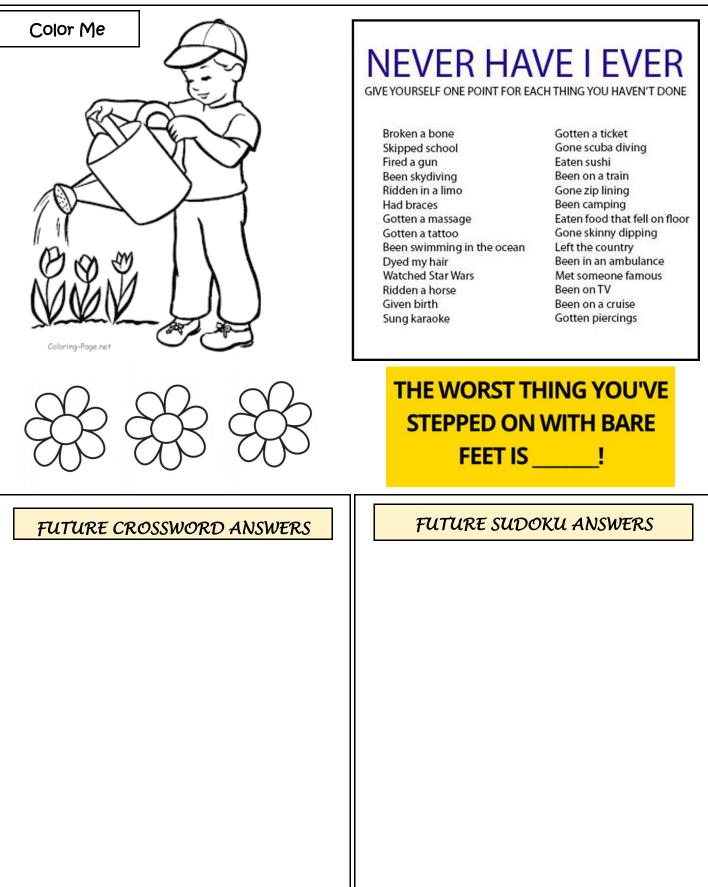
Question 3 : Which four presidents are on Mount Rushmore?

Question 4: What do the stripes on the American flag represent?

Question 5: Who was the first American to win a Noble Peace Prize?

Answers are hidden within the pages

FUN AND GAMES



GOOD EATS - RECIPES



BEFORE YOU START

Before you start canning, read recipe instructions and gather all equipment and ingredients. Inspect the glass canning jars carefully for any chips, cracks, uneven rims or sharp edges that may prevent sealing or cause breakage. Discard any imperfect jars.

TIPS FOR SUCCESSFUL CANNING:

Select fruits and vegetables when they are at the peak of their quality and flavor, washing them thoroughly before using.

Follow the directions for each recipe exactly—don't substitute ingredients or change the processing times. Prepare only one receipt at a time; do not double recipes.

- Substitute a cake cooling rack if you don't have a rack specifically made for canning. Place in the canner before you add the canning jars.
- Use only white vinegar when pickling.
- Use a canning funnel, which has a wide opening and sits on the inside of the mouth of the jar, allowing you to fill the jars cleanly and easily. Wipe the threads and rim of each jar to remove any food that spills.
- Reuse screw bands if they are not warped or rusty. Jar lids are not reusable however, so use a new one for each of your canned creations.
- Accurately measure the head space—the distance between the top of the jar to the food/liquid inside. This is critical because it affects how well the jar seals and preserves its contents. A clear plastic ruler –kept solely for kitchen use, is a big help in determining the correct headspace.
- Refrigerate leftov3er product if there's a small amount left that won't completely fill another jar. Use it within several days.
- Use non-metallic utensils when removing air bubbles from the jar and measuring head space.
- Store home-canned foods in your cupboard for up to one year.

HOT JARS VS. HOT STERILZED JARS:

Why do some canning receipts call for hot sterilized jars, while others call simply for hot jars?

If the mixture will be proc3essed in the boiling-water canner for 10 plus minutes, jars just need to be hot.

If it's less than 10 minutes, jars need to be sterilized in boiling water for 10 minutes (or 1 minute more for each 1,000 feet of additional altitude.)

You may ask, why do the jars have to be hot before hand? The liquid/food you're putting in them is boiling hot, thus if the jars are hot (besides the obvious sterilization) you aren't putting hot product into cold jars and taking a chance of them breaking either when the product goes in the jars or when you put them in the water bath.

PAY ATTENTION TO THE PECTIN

Liquid and powdered pectin are made from the natural pectin in apples and citrus fruits. However, they are not interchangeable. Always us the specific type of pectin called for.

-Taste of Home Test Kitchen

I would rather cook for 20 people than try to cook for 1

GOOD EATS - RECIPES

EASY CINNAMON ROLL CASSEROLE

Prep Time 5 minutes / Cook Time 25 minutes / Total Time 30 minutes / Servings 6

Ingredients

- 2 17.5 oz tubes Pillsbury Grands cinnamon rolls (regular 12.4oz cinnamon rolls are ok too)
- 1/4 cup butter melted
- 2 eggs
- 1/2 cup heavy whipping cream
- 2 tbsp flour
- 3 tsp cinnamon
- 1/4 tsp nutmeg
- 1 tsp vanilla extract
- 1/2 cup finely chopped pecans
- Icing from cinnamon rolls
- Powdered sugar or maple syrup if desired

Instructions

- Melt butter and coat a 9x12 baking dish with the melted butter (There will be extra, that's OK)
- In a bowl, beat together eggs, cream, flour, cinnamon, nutmeg and vanilla.
- Open canned cinnamon rolls, slice each cinnamon roll like a pizza, into eighths. Place cinnamon roll pieces into the bowl of egg mixture and toss to thoroughly coat. Then pour the pieces, coated in egg mixture, into the greased baking dish and spread out evenly. Any remaining egg mixture, you can pour or brush over top of areas that look like they might get dry. Sprinkle with pecans (optional)
- Bake in the oven at 350° for 18-25 minutes or until light golden brown. Smaller, deeper pans may require additional bake time. Type of cinnamon rolls used can also vary cook time. Best to keep an eye on things and check one of the middle pieces to be sure dough is set before removing from oven.
- When all dough is set, remove the french toast bake from oven. Warm icing from cinnamon rolls in microwave for 15 seconds; pour evenly over cinnamon roll pieces. Sprinkle with powdered sugar or top with maple syrup if desired.
- Serve warm and Enjoy !!

USE THIS QUICK CHEAT SHEET FOR THE EQUIVALENTS:

- 1 Tablespoon = 3 teaspoons
- 4 Tablespoons = $\frac{1}{4}$ Cup
- 1 Ounce = 2 Tablespoons
- 1 Cup = 8 Ounces
- 1 Pint = 2 Cups
- 1 Quart = 4 Cups
- 1 Quart = 2 Pints

Never Boil Corn Again.....

Throw it in the oven at 350* for 25-30 minutes.

Leave the husk on, it will trap in the moisture,

leaving you with juicy, tender corn.

The husk and silk will peel away easily once

it's cooked.

Cut off the large end and the corn slides right out with no silk.

Bonus: keeps more of the nutrients in the corn

(no boiling is best)

WHIPPED COFFEE

Makes one serving

Ingredients

- 2 tablespoons hot water
- 2 tablespoons sugar
- 2 tablespoons instant coffee powder
- milk, to serve ice, to serve

Preparation

- Add the hot water, sugar, and instant coffee to a bowl.
- Either hand whisk or use an electric mixer until the mixture is fluffy and light.
- To serve, spoon a dollop over a cup of milk with ice in it and stir.
- Enjoy!



35

3. George Washington, Abraham Lincoln, Thomas Jefferson, and Theodore Roosevelt



PICK YOUR OWN BERRIES

TIPS FROM CHERYL PEASE - CERTIFIED NUTRITIONIST

Fruit has carbohydrates and a form of natural sugar called fructose, which can raise your blood sugar levels. But it can still be part of your meal plan. It's full of vitamins, minerals, and powerful plant compounds called phytochemicals.

All fruits have vitamins, phytochemicals, and other things that make them good for you. But some are more likely to lower your chances of chronic disease:

- Blackberries. One cup of raw berries has 62 calories, 14 grams of carbohydrates, and 7.6 grams of fiber
- Strawberries. One cup of whole strawberries has 46 calories, 11 grams of carbohydrates, and 3 grams of fiber
- Tomatoes. One cup of sliced or chopped tomatoes has 32 calories, 7 grams of carbohydrates, and 2 grams of fiber
- Oranges. One medium orange has 69 calories, 17 grams of carbohydrates, and 3 grams of fiber.

Chose Low GI fruits more often than High GI fruits.

Watch your portion size and spread your fruit out over the day. Instead of two servings for breakfast, have one at breakfast and another at lunch or as a snack.

Certified Nutritionist, Fitness Trainer & Health Coach. Link <u>https://linktr.ee/cherylpease</u>

BAKED PARMESAN ZUCCHINI - Facebook (smartschoolhouse.com)

What You'll Need

- Baking sheet
- Foil
- Mixing bowl
- Spatula
- Napkin

Ingredients:


- 2 Green Zucchini
- 1 Yellow Squash
- 1/4 Cup Grated parmesan cheese
- 21/2 tablespoons olive oil
- 1 tablespoon minced garlic
- 1 teaspoon oregano (1/4 teaspoon of you're using ground oregano)
- Salt and Pepper to taste

Directions:

- Pre-heat the oven to 425°
- Cut zucchini and squash into rounds (as pictured)
- In a mixing bowl, use a spatula to gently combine 2 tablespoons of olive oil, the cut zucchini, squash, and the minced garlic.
- Prepare a baking sheet with foil and 1/2 tablespoon of olive oil to prevent sticking (use a napkin to cover the entire surface of the baking dish)
- Place the zucchini and squash evenly on the baking sheet
- Sprinkle on the oregano
- Add desired salt and pepper to taste
- Cover with parmesan cheese
- Bake for 10 minutes
- Broil for the last 3 minutes







COACH CHERYL

COOKING CORNER - WE WOULD LOVE TO SHARE YOUR FAVORITE RECIPES



Ingredients:

- 1 cup crab meat you can use real or imitation crab meat
- 1 Pkg cream cheese
- 2 green onions, sliced
- 2 tsp Worcestershire sauce
- 1/2 tsp Garlic powder
- 47 50 Wonton wrappers
- Grapeseed oil or any other high heat oil that is safe to spray in the air fryer

Directions:

Step 1: in a medium bowl stir together crab meat, cream cheese, green onions, Worcestershire sauce and garlic powder.

Step 2: spread out wonton wrapper on a flat surface, add one tsp crab mixture to the center of each wonton wrapper

Step 3: dip clean fingers into water and run finger along the outside of the wrapper to wet the edges.

Step 4: fold opposite corner of wonton wrapper to make a triangle, making sure the edges are sealed.

Step 5: fold remaining three corners in toward the center to make a little bundle.

Step 6. Preheat air fryer to 9 if your model requires preheating to 350 and 8 minute cook time. Spray air fryer basket with grapeseed oil

Step 7: Place crab Rangoon in the air fryer and spritz with grapeseed oil. Note: You may need to work in batches depending on the size of your fryer.

Step 8: Air fry for 8 minutes. At the 4 minute mark, open the air fryer and spritz crab Rangoon with more grape-seed oil. Continue to air fry for the remaining 4 minutes until golden.

Step 9: let cool slightly before serving.

Last night I ordered a glass of wine with my dinner and the waiter asked for my ID. I replied do I look that young and the waiter said "No. I just wanted to see if you qualified for the Senior Citizen discount."

WATERMELON SALSA

Prep Time10 minutes Total Time10 minutes Servings20

Ingredients

1/2 seedless watermelon diced Yellow bell pepper - seeded & diced Red bell pepper - seeded & diced Jalapeño - seeded & diced 1/2 red onion diced Cilantro chopped 1 lime juiced Salt and pepper to taste



Instructions

Add fruit and vegetables in a large mixing bowl. Add lime juice and cilantro and toss.

Notes

No time to chop? Toss it all in a food processor to purée! Refrigerate covered up to 3 days.



Enjoy Strawberries Sooner by Planting in the Fall

When you plant strawberries in early fall, you'll be able to harvest fresh, homegrown berries during the first growing season. Planting in fall allows root systems to establish before winter. Come spring, the plants will be ready to support fruit production. No pinching off blossoms the first growing season and waiting until the next year to harvest, as recommended for spring-planted strawberries. Order strawberry plants today, and we'll ship your purchases at the appropriate planting time for your grow zone.



Instead of going out and buying multiple muffin pans that are made in China. Simply use old Mason or Kerr Canning Jar lids. You can bake more cupcakes at one time. This way you can save time on cooking and use less energy.





COOKING CORNER - WE WOULD LOVE TO SHARE YOUR FAVORITY RECIPES

SLOW COOKER PEACH COBBLER

Make an easy Crock Pot peach cobbler with cake cake mix and just two other ingredients! Dessert is is ready in a few hours with no work at all.



COOK TIME 3 hours TOTAL TIME 3 hours

Ingredients:

- 2 15 oz cans of sliced peaches in heavy syrup
- 1 box cake mix
- 1/2 cup (1 stick) butter

Instructions:

- Empty the cans of peaches with the syrup in to a 4 or 6 quart slow cooker.
- Top with the cake mix.
- Cut up the butter and dot the cake mix with the butter.
- Cook on high for 2-3 hours or until the cake is done.
- Allow to cool and serve.

CHOCOLATE COOKIE MINI CHEESECAKES

Canadian Food Blogger—Liz Lampman (Facebook)

Ingredients

- 1 Roll Chocolate Chip Cookie Dough
- 8 oz softened Cream Cheese
- 1/4 cup Sugar
- 1 Egg
- 1 tsp Vanilla
- 1/2 cup Chocolate Chips

Instructions

- Pre-heat oven to 350.
- Place paper liners in cups of muffin pan.
- Take 2 teaspoons of cookie dough and roll into a ball.
- Place a ball in each liner an press gently to flatten.
- Bake 10 minutes to partially cook.
- Cream together the cream cheese and sugar until creamy.
- Add in the egg and the vanilla and mix until blended.
- Fold in chocolate chips.
- Divide and spoon into the lined cups to about 3/4 full
- Bake for 20 minutes
- Allow to cool completely in pan
- Remove from pan
- Garnish with whipped cream and a mini cookie



Did you Know ..?

Strawberries dried in the oven.Taste like candy but are healthy & natural. 3 hrs at 210 degrees... Might be better than Twizzlers.



Rhubarb Reminder:

Reach to the root, twist and pull out -NEVER CUT!

TI: Always tug and never cut. This will send a signal for the plant to grow more stalks. If cut this signal is not sent.

Texas Roadhouse Butter

2 sticks of butter (room temperature), 1 cup of powdered sugar, 1 cup of honey, 2 teaspoons of cinnamon. Mix it all together until it's the consistency you want. Ready.





COOKING CORNER - WE WOULD LOVE TO SHARE YOUR FAVORITE RECIPES

SLOW COOKER MONGOLIAN BEEF

Prep Time 10 minutes Cook Time 3 hours Total Time 3 hours 10 minutes Servings 5



Ingredients

- 1 1/2 pounds flank steak thinly sliced against the grain
- 1/4 cup cornstarch
- 1 tablespoon toasted sesame oil
- 1 teaspoon minced garlic
- 1 teaspoon minced ginger
- 1/2 cup low sodium soy sauce
- 1/3 cup brown sugar
- 1/2 cup water
- 1/2 cup green onions cut into 1/2 inch pieces

Instructions

- Place the flank steak in a bowl with the cornstarch and toss to coat evenly.
- Add the flank steak to the slow cooker.
- Place the sesame oil, garlic, ginger, soy sauce, brown sugar and water in the slow cooker. Stir to coat the meat in the sauce.
- Cover and cook on HIGH for 2-3 hours or LOW for 4-5 hours
- Stir in the green onions, then serve

FOLLOW THESE SEALING STEPS FOR RADISHES IF DESIRED

• **How to Store:** Keep the lid on the jar and store in the refrigerator under 40° for 4-6 weeks.

• How to Freeze: Pickles do not freeze well so we advise against it.

• How to Seal: Once the brine has been poured over top of the cucumbers you will immediately screw on the lid and place into a pot of boiling water with a rack in it and boil for 10 minutes. Simply cool it too room temperature and keep for up to 1 year. You will know it has sealed correctly if the lid on the jar will not move at all when pressing in the center of it.

PHRASES NO ONE SAYS ANYMORE: Let's Play Heavens to Betsy For Pete's Sake

EASY PICKLED RADISHES

Shared by my Cousin Ron Friermood Indiana

Servings:12 / Prep Time:10 minutes / Cook Time:5 minutes Cooling Time:30 minutes

Ingredients:

.

- 2 bunches of fresh radishes
- 2 cups water
- ¾ cup white distilled vinegar
- 1 tablespoon sea salt
- 2 tablespoons sugar

Optional Ingredients:

- 2 teaspoons onion granules, or 1/2 fresh diced
- 2 teaspoons garlic granules, or 3 minced fresh cloves
- 1 teaspoon celery seed
- 1 teaspoon black peppercorns

Directions:

•

- Rinse the radishes under cold water to get any dirt off.
- Cut off the root end.
- Slice them thinly on a mandolin or quarter them.
- Add the water, vinegar, salt, and sugar, and the optional pickling ingredients together in a medium-size pot.
- Bring it to a boil and them cool it completely to room temperature, which takes about 30 minutes.
- Once cool, cover the prepared radishes with the pickling liquid in a mason jar. Screw on the lid and store in the refrigerator for up to 4 weeks.

Make-Ahead: You can make these pickled radishes up to 3 days ahead of time.

How to Store: Screw the lid on tight and keep it in the refrigerator for up to 4 weeks. In addition, you can pickle these and store them on the shelves per instructions to the left.

Any color radish will work for this recipe.

You can also use red wine vinegar, cider vinegar, or white vinegar

in this recipe.

Sliced radishes can be eaten within 1 hour of pickling while whole or quartered radishes should be kept in the refrigerator for 24 hours before eating.

Radishes tend to produce a lot of sulfur so during the pickling process you may notice an egg-type smell, but I can assure you there is nothing wrong with the radishes and they have not gone rotten.



